
ÉASTLOADERS

MODEL AND FEATURES		OPTIONALS INCLUDED
CAST 23T		
Engine Kubota D902 Speed 10-12 Km/h Hydrostatic transmission 4WD Electric differential lock Water cooling 5- function Joystick Metal hood and rear hood	"Universal" coupling plate 12V power outlet: standard Ergonomic seat with belts: standard Rops/fops protection: standard Telescopic boom: standard Tractor wheels: 23x8.50-12 Weight: 1200 Kg	
CAST 28T		
Engine Kubota D1105 Speed 12 Km/h Hydrostatic transmission 4WD Electric differential lock Water cooling 5- function Joystick Metal hood and rear hood	"Universal" coupling plate 12V power outlet Ergonomic seat with belts Rops/fops protection Telescopic boom Tractor wheels 23x10.50-12 Weight 1250 Kg	
CAST 30T		CAST 30T CARBON
Engine Kubota D1105 Speed 14 Km/h Hydrostatic transmission 4WD Electric differential lock Water cooling 5- function Joystick Metal hood and rear hood Self levelling	LED working lights (2 on the front+1 on the back) "Universal" coupling plate 12 V power outlet + front aux electric outlet (165W) Ergonomic seat with belts Rops/fops protection Telescopic boom Tractor wheels 26x12.00-12 Weight 1270 Kg	Carbon Look dashboard Ergonomic Joystick Heated comfort seat Integrated counterweights 95 Kg Special finishes with sablè paint New layout
CAST 33T		
Engine Kubota D1305 Speed 16 Km/h Hydrostatic transmission 4WD Electric differential lock Water cooling 5- function Joystick Metal hood and rear hood Self levelling	LED working lights (2 on the front+1 on the back) "Universal" coupling plate 12 V power outlet + front aux electric outlet (165W) Ergonomic seat with belts Rops/fops protection Telescopic boom Tractor wheels 26x12.00-12 Weight 1300 Kg	
CAST 33TLX Single Speed		CAST 33TLX CARBON Dual Speed
Engine Kubota D1305 Speed 12 Km/h @ 26x12-12 (Poclain) Hydrostatic transmission 4WD Electric differential lock Water cooling 11- function Joystick Metal hood and rear hood Self levelling LED working lights (2 on front+1 on back)	"Universal" coupling plate 12 V power outlet + front aux electric outlet (165W) Ergonomic seat with head and armrest+security belts ROPS/FOPS protection Telescopic boom 95Kg integrated counterweights Tractor wheels 26x12.00-12 Weight 1395 Kg	Carbon Look dashboard Ergonomic Joystick Speed 9-20 Km/h @ 26,5x14-12 (Poclain) Heated comfort seat Special finishes with sablè paint New layout

30 SERIES







CAST GROUP S.r.I. UNIPERSONALE Via A. Meucci, 18 30035 Mirano VE Italia ph.+39 041 5701827- fax +39 041 5726786 info@cast-group.it

Data Cast





30 Series is compactness.


With its 2445mm in length, 1160mm in min. width and 1970mm in min. height, it is able to access the narrowest rooms and it is easily transportable.





The Carbon Line series is characterized by the "Carbon-Look " finishing of the dashboard which give the machine greater sportiness and more aggressive configuration. The latest-generation ergonomic joystick is standard on all Carbon line models.

Details make the difference.



ASTGROUP

 Electronic display with warning lights
 Joystick 5 and 11 functions.
 Maximum speed :

 indicating faults, engine, hydraulic
 11-functions Joystick is standard on
 12 Kmh

oil gauge, and electric floating



LX models.





Double-pump for a better performance, operating speed, comfort and fluidity of use.

Telescopic boom height up to 2980mm, the highest of its line.





RPS

RPS (Rigid Pipe System) is the hydraulic piping distribution system used on the whole 30 Series.

The rigid pipes are made of the highest quality materials and guarantee an extraordinary resistance to wear and tear. They are arranged in an orderly manner and are easily accessible for maintenance.

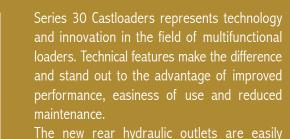


(mod. LX ,Poclain Single Speed). 20 Km/h (mod. LX Carbon, Poclain Dual Speed).





Electric differential lock is standard on all models.





The new rear hydraulic outlets are easily accessible. There is the possibility to add the hydraulic flow divider, typical of big municipal machinery, which allows to work simultaneously with front and rear equipment.

The controls of the hydraulic pumps are at hand and well arranged.

functioning of hydraulic equipment, mulchers, lawnmowers, bigger tillers.

CASTLOĀDERS



A wide range of accessories is available for the models of 30 Series to meet the multiple needs in the agriculture, farming, forestry, construction and gardening sectors.





Insulated and heated cabin, for a comfortable and safe driving in all conditions.